



QC BASIC SET

#500-508 • INSTRUCTIONS

MASTER JAWS

INSTRUCTIONS

Instructions apply to the following product(s):



Removal of Original MicroBlock® Jaws

Skip to **Installation of Master Jaws** unless you need to remove original MicroBlock jaws from a previously purchased vise.





IMPORTANT NOTE:

The MicroBlock® and MicroBlock® XL Jura by GRS sets include a pair of Master Jaws instead of the original jaws with pin holes.

Skip to **Installation of Master Jaws** unless you need to remove original MicroBlock jaws from a previously purchased vise.

Products that include Master Jaws instead of original MicroBlock jaws: #500-508, #500-510, #500-517, #500-526, #500-527

Installation of Master Jaws



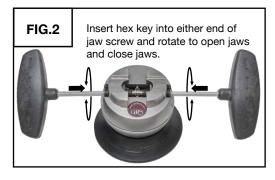


[✓]Included with this set.

[♦] Not included with this set. Available separately.

Microblock® shown with Jura Master Jaws #500-018 (See instructions for installation on pg 2).

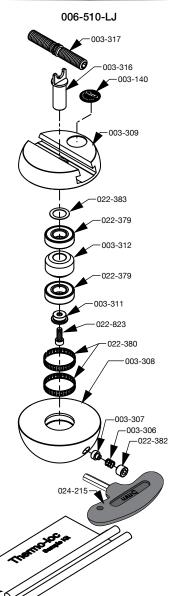
FIG.1 Insert hex key and rotate to lock or unlock vise crown rotation.



PART #	DESCRIPTION	QTY
002-067	10-32 x 1/2" SHCS	1
003-140	GRS Label	1
003-306	Drag Spring	1
003-307	Lock Pin	1
003-308	Stainless Steel 80 mm Base	1
003-309	Crown	1
003-311	Bearing Retainer	1
003-312	Bearing Spacer Brake Rotor	1
003-316	Jaw Screw Yoke	1
003-317	Jaw Screw	1
003-679	Thermo-Loc Sample Kit	1
022-379	Shielded Bearing	2
022-380	Tolerance Ring	2
022-382	Flat Nose Set Screw	1
022-383	.015" x .513" x .750" SS Washer	1
024-215	T-Wrench 5 mm Hex	1

MICROBLOCK® WITHOUT JAWS

INSTRUCTIONS
AND PARTS LIST



003-679

SEATED QC FIXTURES

INSTRUCTIONS

Instructions apply to the following product(s):



500-002





















Fixture Attachment







воттом

SIDE

ANGLE

Master Jaw Seat





Fixture Installation






- ✓Included with this set.
- ♦Not included with this set. Available separately.



INSIDE RING HOLDER SCREW SET

INSTRUCTIONS



Instructions apply to the following product(s):











ROUND-BASE QC FIXTURES

INSTRUCTIONS

Instructions apply to the following product(s):





Fixture Attachment







воттом


SIDE

ANGLE

Fixture Installation







[✓]Included with this set.

[♦]Not included with this set. Available separately.



502-002

VERTICAL RING HOLDER

INSTRUCTIONS

Instructions apply to the following product(s):

















ORGANIZERS WITH TAPE ATTACHMENT

INSTRUCTIONS

FIG.1

Instructions apply to the following product(s):



Clean organizer back and bench surface with isopropyl alcohol according to manufacturer's instructions.

FIG.4







500-524





500-523























[✓]Included with this set.

[♦] Not included with this set. Available separately.